

## DEVR50 Series HVDC Contactor 800A / 1000VDC



- HVDC 800A carry current
- Max. switching current = 3300A
- Contacts sealed in inert gas
- Magnet arc blowout
- · Coil economiser as standard
- · Auxiliary contact option
- Male or female power terminals

			UK CE RoHS Compliant			
Contacts			Ordering Code			
Contact arrangement		SPST-NO-DM				
Contact material		T2+Ag	DEVR50-5061-S8-1236-			
Max. switching voltage	AC/DC	1000VDC				
Rated load	DC1	600A 1000VDC (break only above 500A)	Series Coil code:			
Max. continuous thermal current	600s	800A with 300mm <sup>2</sup>	See table 1			
	60s	1000A with 300mm <sup>2</sup>	Contact material			
	15s	1500A with 300mm <sup>2</sup>	50: T2+Ag			
Max switching current	1 time only	3300A 320VDC				
Initial contact resistance	max.	0.2mΩ (under rated current)	Contact arrangement			
Auxiliary contact (when fitted)	arrangement	SPST-NO (1 Form A)	61: SPST-NO			
	max. current	2A @ 30VDC / 3A @ 125VAC	71: SPST-NO + Auxiliary			
	min. current	100mA @ 5VDC				
Coil			Mounting & terminations			
Nominal voltage (see page 2) DC		1236VDC (with coil economiser)	Bottom flange mounting base			
Rated power consumption hold		1.2W @ 12VDC	S8: M10 male stud power terminals			
Insulation			S9: M8 female power terminals			
Insulation resistance initial		100MΩ (Min.)	Coil & auxiliary contacts by flying leads			
	life end	50MΩ (Min.)				
		4000Vrms / 1mA / 1 min (at sea level)  Coil wire length				
		4000Vrms / 1mA / 1 min (at sea level)	R: 14.96" (380mm)			
General Data			T: 5.9" (150mm)			
Operate / bounce time at 20°C	max.	40ms / 5ms				
Release time max.		20ms	Coil wire & auxiliary contact termination			
Electrical life	ops.	Voltage and current dependent - see fig. 1	1: None			
Mechanical life ops.		2 x 10 <sup>5</sup>	2: Yazaki 7282-5558-10 Male			
Environmental			Other terminations to special order			
Environmental sealing	IP rating	Contacts are inside hermetically sealed can,				
		economiser is protected by dust cover only.				
Ambient temperature	operating	-40 to +85°C				
Relative humidity		5 to 85%RH				
Shock resistance		100G peak, 11ms 1/2 sine				
Vibration resistance		20G sine peak (80 to 2000Hz)				
Dimensions	LxWxH	78 x 67 x 104.5mm (approx.)				
Weight	approx.	800g				

DEVR50 1110JHM

Specifications are subject to change without notice. E&OE.



## **DEVR50 Series**

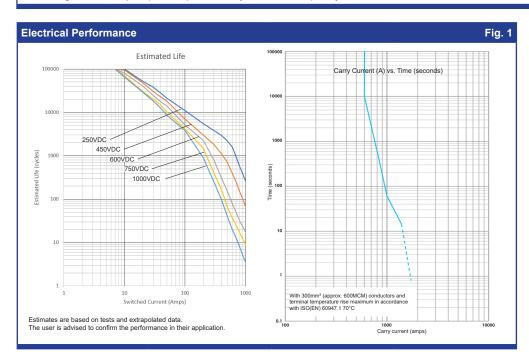
**HVDC Contactor 800A / 1000VDC** 

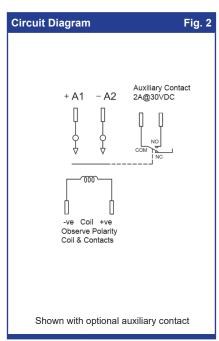
Coil Data	oil Data Table									
Coil code	Nominal voltage (VDC)	Must operate voltage max. (VDC)	Max. allowable voltage (VDC)	Must release voltage min. (VDC)	Inrush current max. (A)	Hold voltage min. (VDC)	Holding current (average)			
1236	12 - 36	9	36	6	2.32	7.5	100mA@12VDC 50mA @ 24VDC			

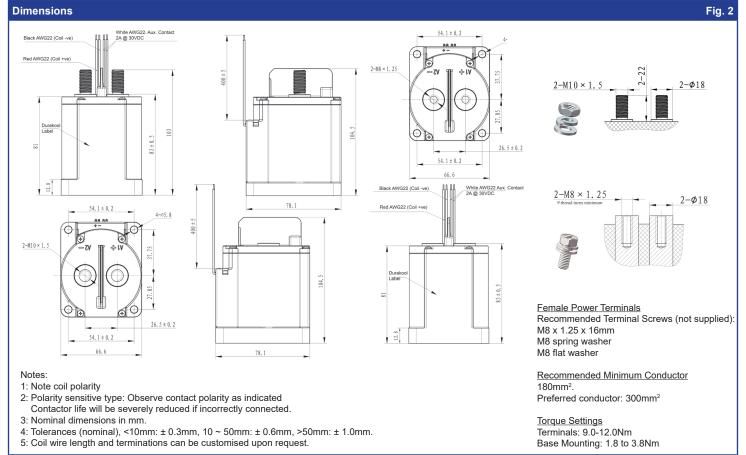
Coil economizer standard, no additional coil surge suppression required.

Other voltages available upon special request and subject to minimum quantity.

**DURAKOOL** 







Specifications are subject to change without notice. E&OE