

TMR9001

Ultra High Sensitivity, Ultra Low Noise TMR linear sensor

General Description

The TMR9001 linear sensor utilizes a unique push-pull Wheatstone bridge composed of four TMR sensor elements. The TMR9001 is assembled in a 6mm X 5mm X 1.5mm SOP8 package.

Features and Benefits

- Tunneling Magneto resistance (TMR) Technology
- Ultra High Sensitivity (~300mV/V/Oe)
- Ultra Low Noise Spectral Density (150pT/ √ Hz@1Hz)
- Very Low Power Consumption
- Excellent Thermal Stability
- Low Hysteresis
- Compatible with wide Range of Supply Voltages
- No need for set/reset calibration

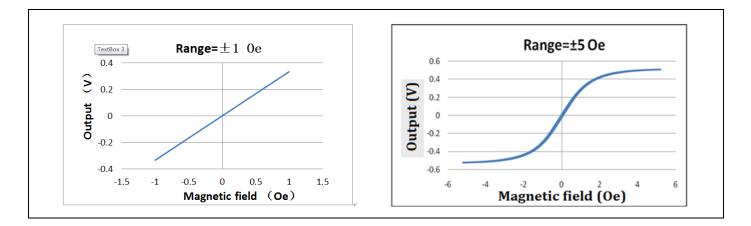
Applications

- Weak Magnetic Field Sensing
- Current Sensors
- Position and Displacement Sensing
- Bio-medical Sensing
- Magnetic Communication



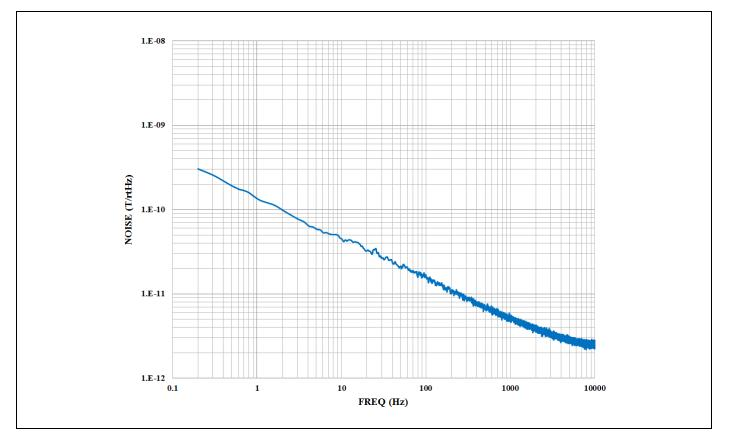
Transfer Curve

The following figure shows the response of the TMR9001 to an applied magnetic field in the range of ± 1 Oe and ± 5 Oe when the TMR9001 is biased at 1 V. The following specifications are calculated over an analysis range of ± 0.5 Oe.



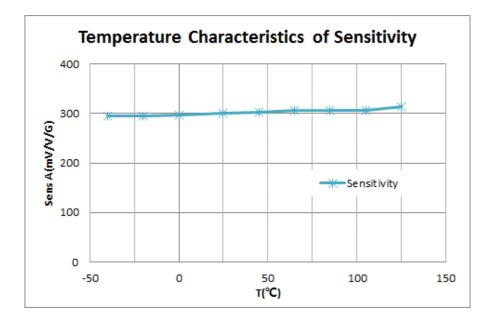
Sensor Noise

The following figure illustrates the Power Spectral Density (PSD) of the TMR9001 self noise (*N*_i). The 1/*f* noise isapproximately 150 pT/ \checkmark Hz @ 1Hz, and the white noise is approximately 2.5pT/ \checkmark Hz @ 10kHz.



Sensitivity temperature characteristic curve.

The figure below shows the temperature characteristic curve of the TMR9001 sensor (test temperature range: -40, c \sim 125)



Pin Configuration

GND V- V+ VCC							
		SOP8 Top	View				
ſ	Pin No.	SOP8 Top Pin Name	View Pin Function	7			
	Pin No . 5			7			
-		Pin Name	Pin Function				
-	5	Pin Name Vcc	Pin Function Supply Voltage				
	5 6	Pin Name Vcc V+	Pin Function Supply Voltage Analog Differential Output 1				

Absolute Maximum Ratings

Parameter	Symbol	Limit	Unit
Supply Voltage	V _{CC}	3	V
Reverse Supply Voltage	V _{RCC}	3	V
Max Exposed Field	HE	4000	Oe ⁽¹⁾
ESD Voltage	V _{ESD}	4000	V
Operating Temperature	T _A	-40~125	°C
Storage Temperature	T _{stg}	-50 ~150	°C

Specification (V_{CC}=1.0V, T_A=25°C,Differential Output)

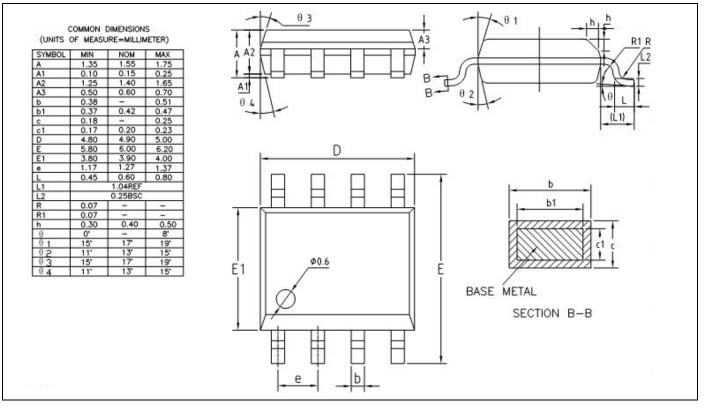
Parameter	Symbol	Conditions	Min	Тур	Мах	Unit
Supply Voltage	Vcc	Normal Operating		1	3	V
Supply Current	Icc	Output Open		20 ⁽²⁾		μA
Resistance	R			50		KOhm
Sensitivity	SEN	Fit @±0.5 Oe		300		mV/V/Oe
Saturation Field	H _{sat}			±4		Oe
Non-Linearity	NONL	Fit @±0.5 Oe		1		%FS
Offset Voltage	V _{offset}			15		mV/V
Hysteresis	Hys	Fit @±0.5 Oe		0.1		Oe
Resistance temperature coefficient	TCR	-40 °c ~125 °c		-924		PPM/ºc
Sensitivity temperature coefficient.	TCS	-40 ºc ~125 ºc		52		PPM/ºc
Self Noise	Ni	@1Hz		150		pT/ √ Hz

Notes:

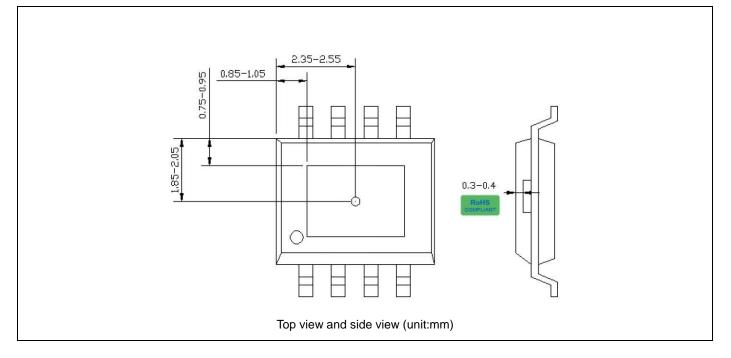
(1) 1 Oe (Oersted) = 1 Gauss in air = 0.1 millitesla = 79.8 A/m.

(2) Custom resistance may be available upon request.

Package Information



TMR Sensor Position







American Electronic Components Inc.

1101 Lafayette Street, Elkhart, Indiana 46516, United States of America. Web: www.aecsensors.com Email: sales@aecsensors.com Toll: 888 847 6552, Tel: +1 574 293 8013

The information provided herein by MultiDimension Technology Co., Ltd. (hereinafter MultiDimension) is believed to be accurate and reliable. Publication neither conveys nor implies any license under patent or other industrial or intellectual property rights. MultiDimension reserves the right to make changes to product specifications for the purpose of improving product quality, reliability, and functionality. MultiDimension does not assume any liability arising out of the application and use of its products. MultiDimension's customers using or selling this product for use in appliances, devices, or systems where malfunction can reasonably be expected to result in personal injury do so at their own risk and agree to fully indemnify MultiDimension for any damages resulting from such applications.