Sensing the Future

TMR1345

TMR Omnipolar Switch

General Description

TMR1345 is a digital omnipolar magnetic switch that integrates TMR and CMOS technology in order to provide a magnetically triggered digital switch with high sensitivity, high speed, and ultra-low power consumption. It is designed for use in applications that are both power-critical and performance-demanding. It contains a push-pull half-bridge TMR magnetic sensor and CMOS signal processing circuitry within the same package, including an on-chip TMR voltage generator for precise magnetic sensing, a TMR voltage amplifier and comparator plus a Schmitt trigger to provide switching hysteresis for noise rejection, and CMOS push-pull output. An internal band gap regulator is used to provide a temperature compensated supply voltage for internal circuits, permitting a wide range of supply voltages. The TMR1345 draws only 1.5µA resulting in ultra-low power operation. It has fast response, accurate switching points, excellent thermal stability, and immunity to stray field interference. It is available in the LGA2x1.5x0.63 -3Lpackage.


Features and Benefits

- Tunneling Magnetoresistance (TMR) Technology
- Ultra Low Power Consumption at 1.5uA
- High Frequency Response > 1kHz
- Operation with North or South Pole
- Low Switching Points for High Sensitivity
- Compatible with a Wide Range of Supply Voltages
- Excellent Thermal Stability
- High Tolerance to External Magnetic Field Interference
- Super small size package LGA2x1.5x0.63 -3L

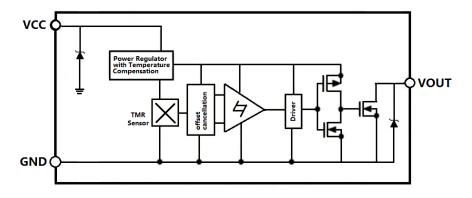
Applications

- Utility Meters including Water, Gas, and Heat Meters
- Proximity Switches
- Position and Speed Sensing
- Motor and Fan Control

Block Diagram



TMR1345



Pin Configuration

	3	Die Name	Pin No.	Pin Function	
Х		Pin Name	LGA2X1.5-3L		
0	2	GND	1	Ground	
Pin1 corner	Finl corner	V _{OUT}	2	Output	
Top view	Bottom view	V _{cc}	3	Supply Voltage	

Absolute Maximum Ratings

Parameter	Symbol	Limit	Unit
Supply Voltage	Vcc	7	V
Reverse Supply Voltage	VRCC	0.3	V
Output Current	IOUTSINK	20	mA
Magnetic Flux Density	В	2800	G
ESD level(HBM)	Vesd	4	kV
Operating Ambient Temperature	T _A	-40 ~125	°C
Storage Temperature	T _{stg}	-50 ~ 150	C°

Electrical Characteristics (Vcc=3.0V, TA=25°C)

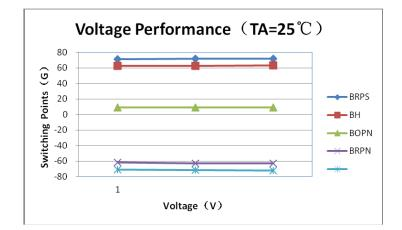
Parameter	Symbol	Conditions	Min	Тур.	Max	Unit
Supply Voltage	Vcc	Operating	1.8	3.0	5.5	V
Output Stress Voltage	V _{stress}				5.5	V
Output leak Current	l _{leak}	OUT=H, V _{CC} =3V, V _{out} =3V			1	uA
Output Resistance of Turnoff	R _{off}	OUT=H		10		MΩ
Output Low Voltage	VOL	OUT=L, Vcc=3V, Isink=10mA	0		0.1	V
Output Resistance of Turn on	Ron	OUT=L			10	Ω
Supply Current	lcc	Output Open		1.5		uA
Response Frequency	F			1000		Hz

Note: a 1kOhm pull-up resistor is connected between V_{CC} and V_{OUT} , a 100nF capacitor is connected between V_{CC} and GND during all tests in the above table.

Magnetic Characteristics (Vcc = 3.0V, $T_A = 25^{\circ}C$)

Parameters	Symbol	Min	Тур.	Мах	Units
Operate Point	B _{OPS}		72		G
	BOPN		-72		G
Release Point	Brps		63		G
	Brpn		-63		G
Hysteresis	Вн		9		G

Voltage Characteristics

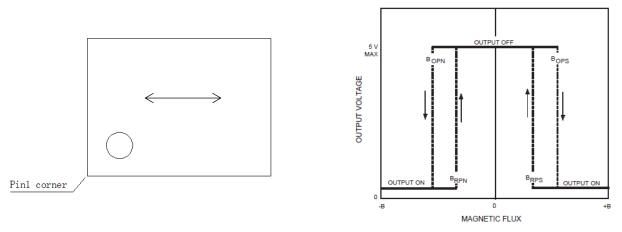


Output Behavior vs. Magnetic Pole

Parameter	Test Conditions	Output	
South Pole	B > B _{OPS}	Low (On)	
South Fole	0< B < B _{RPS}	High (Off)	
North Pole	B < B _{OPN}	Low (On)	
North Fole	0 > B > B _{RPN}	High (Off)	

Note: when power is turned on under zero magnetic field, the output is "High".

Sensing Direction of Magnetic Field

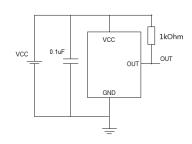


Magnetic Flux

Application Information

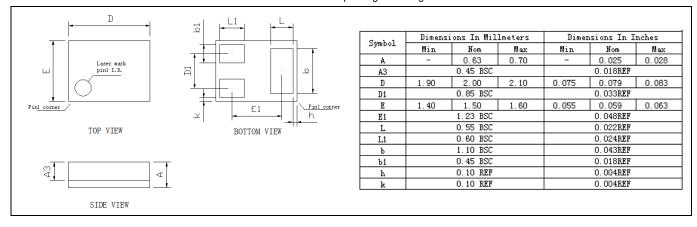
The output of the TMR1345 switches low (turns on) when a magnetic field to the sensing axis exceeds the operate point threshold, B_{OP} . When the magnetic field is reduced below the release point, B_{RP} , the device output switches high (turns off). The difference between the B_{OP} and B_{RP} is the hysteresis B_H of the device.

It is strongly recommended that an external bypass capacitor be connected in close proximity to the device between the supply and ground pins to reduce noise. The recommended value for the external bypass capacitor is 0.1μ F.

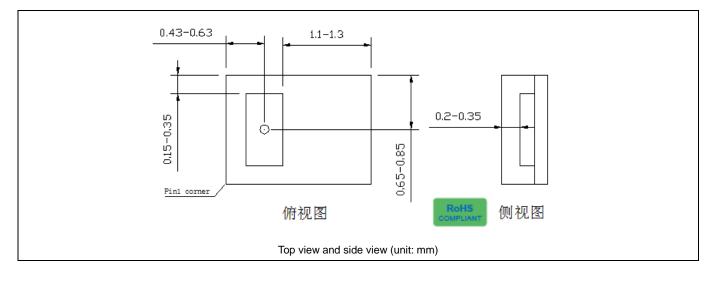


Package Information

LGA2x1.5 -3Lpackage drawing



TMR Sensor Position







American Electronic Components Inc.

1101 Lafayette Street, Elkhart, Indiana 46516, United States of America. Web: www.aecsensors.com Email: sales@aecsensors.com Toll: 888 847 6552, Tel: +1 574 293 8013

The information provided herein by MultiDimension Technology Co., Ltd. (hereinafter MultiDimension) is believed to be accurate and reliable. Publication neither conveys nor implies any license under patent or other industrial or intellectual property rights. MultiDimension reserves the right to make changes to product specifications for the purpose of improving product quality, reliability, and functionality. MultiDimension does not assume any liability arising out of the application and use of its products. MultiDimension's customers using or selling this product for use in appliances, devices, or systems where malfunction can reasonably be expected to result in personal injury do so at their own risk and agree to fully indemnify MultiDimension for any damages resulting from such applications.